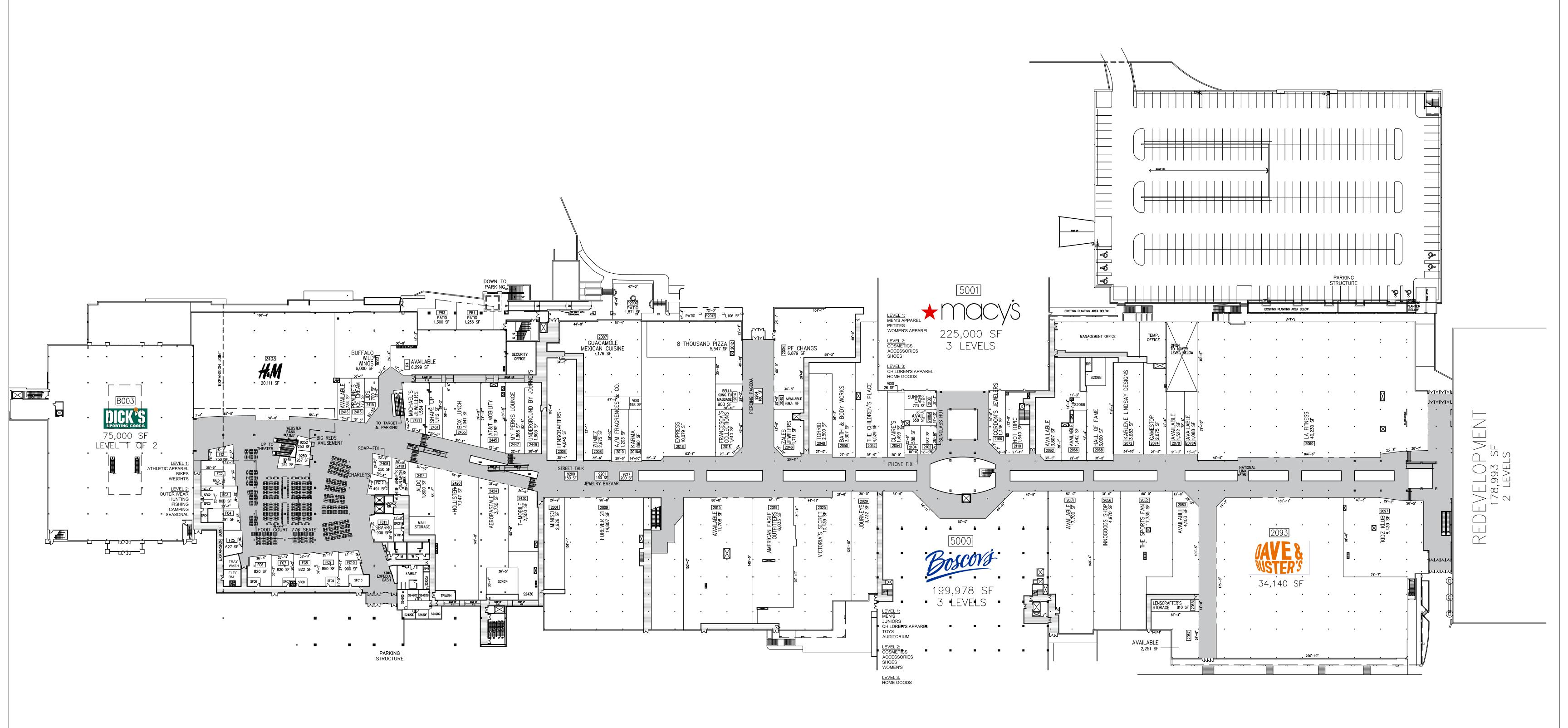






NOTE: This plan is intended for marketing purposes to show the locations and areas of proposed merchants. Information shown is subject to continued revisions. All dimensions shown are approximations and must be field verified by tenant's architect prior to commencement of drawings.



## FOOD COURT LEGEND

750 SF JOHNNY ROCKETS

863 SF AVAILABLE

800 SF ICE & FIRE PAN FRIED ICE CREAM

791 SF TACO BELL EXPRESS 627 SF AVAILABLE

820 SF AVAILABLE

820 SF LITTLE TOKYO


822 SF AVAILABLE

850 SF AVAILABLE

900 SF CHINA MAX

900 SF SBARRO FRESH FC11 491 SF CHARLEY'S PHILLY STEAKS

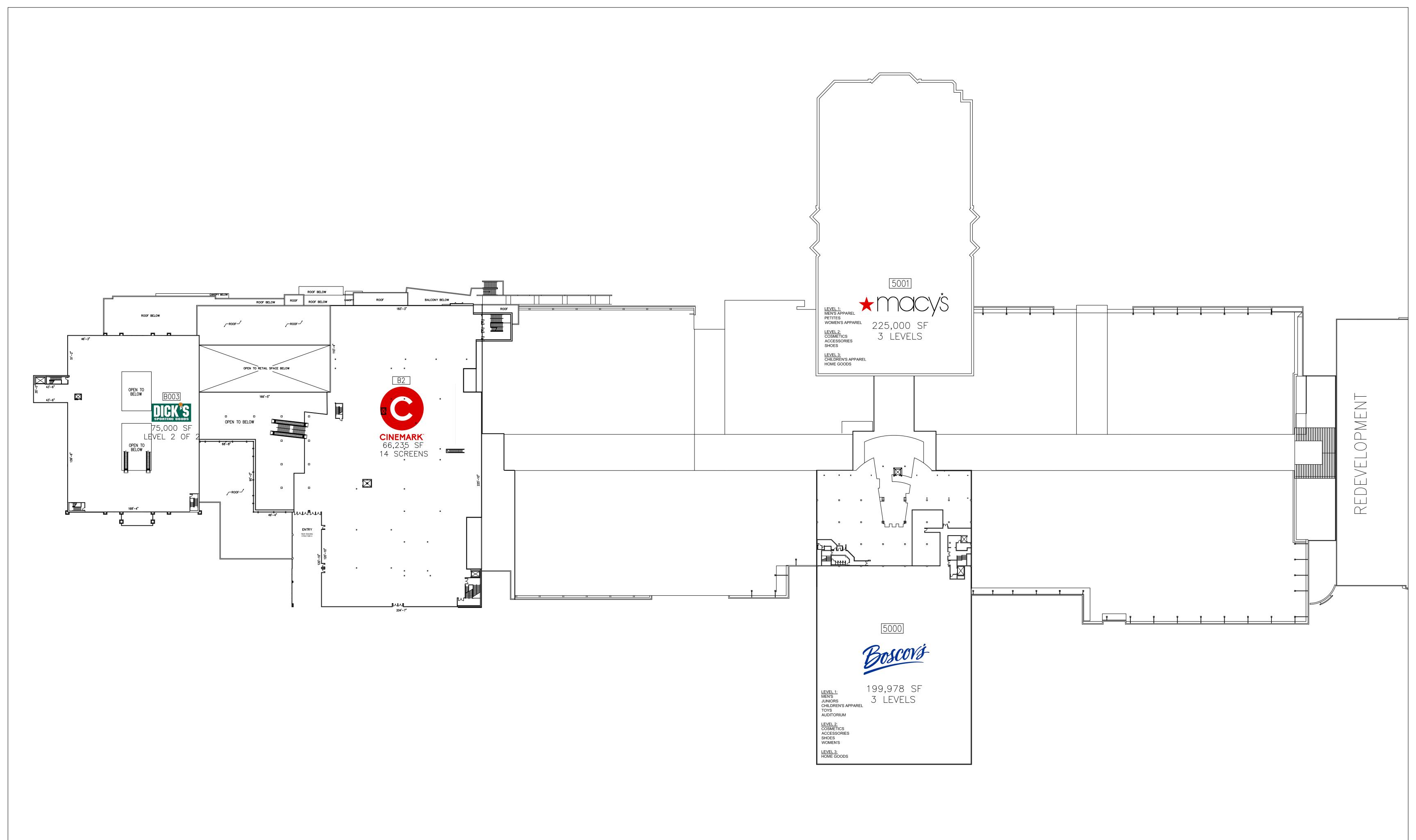




**NOTE:** This plan is intended for marketing purposes to show the locations and areas of proposed merchants. Information shown is subject to continued revisions. All dimensions shown are approximations and must be field verified by tenant's architect prior to commencement of drawings.

**LEASE** PLAN LVL 2

Date: 12.16.24 Drawn By: JMF





**NOTE:** This plan is intended for marketing purposes to show the locations and areas of proposed merchants. Information shown is subject to continued revisions. All dimensions shown are approximations and must be field verified by tenant's architect prior to commencement of drawings.

LEASE PLAN LVL 3

Date: 12.16.24 Drawn By: JMF