CAHABA VILLAGE

and p

1 5 57


BIRMINGHAM | ALABAMA





A MIXED-USE DESTINATION SITUATED IN THE MOST AFFLUENT COMMUNITY IN ALABAMA





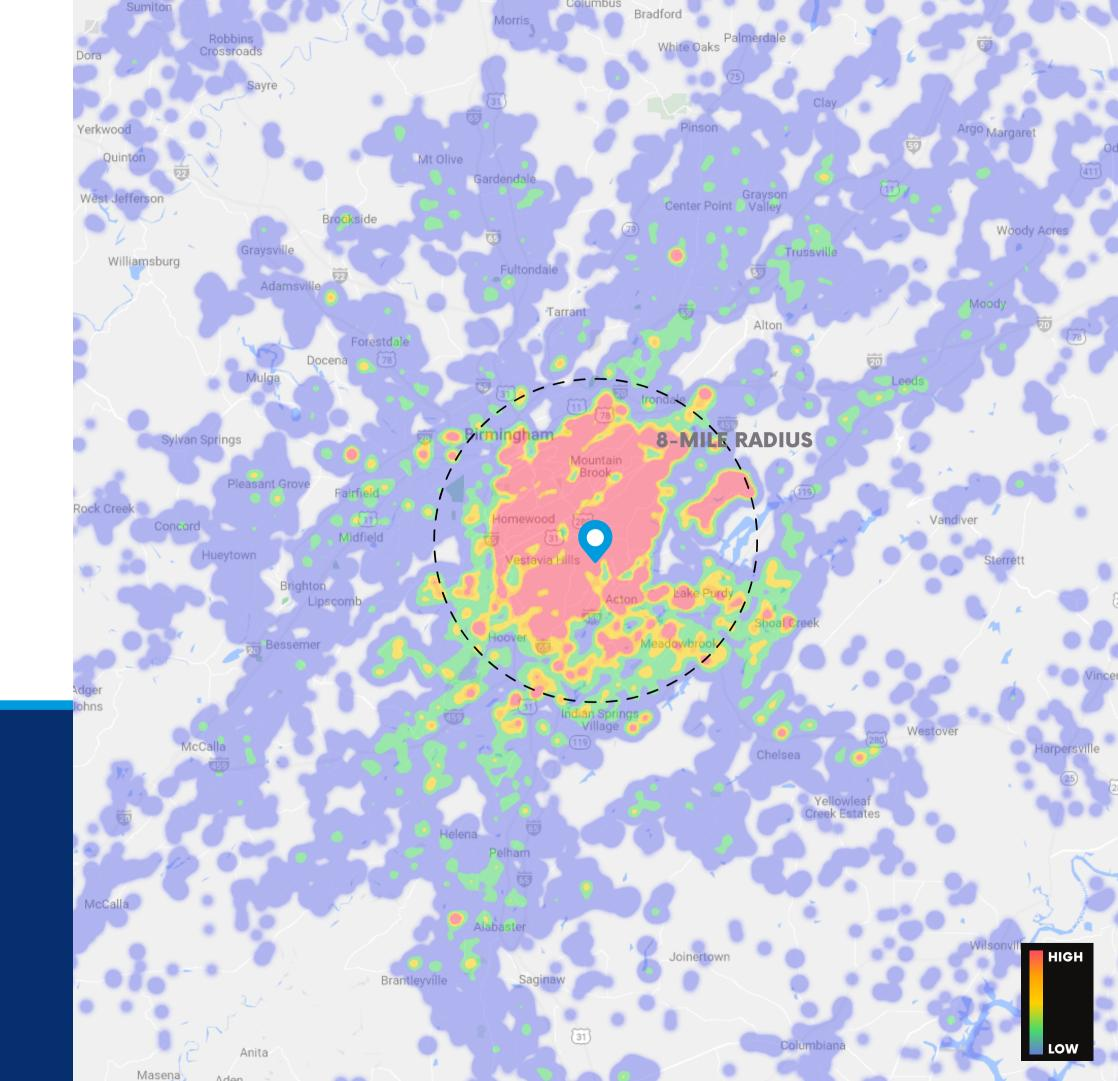


TRAFFIC DATA

Annual Number of Visits Annual Avg. Visit Frequency Avg. Dwell Time 1.4M 3.87 30 MINS

TRUE TRADE AREA DEMOGRAPHICS

Population	242,952
Daytime Population	361,332
Households	102,159
Family Households	58,417
Average HHI	\$165,000
College Degree+	84%



14,000+ HOUSEHOLDS WITHIN 5 MILES OF CAHABA VILLAGE EARN \$200,000 OR HIGHER





CORE CUSTOMER INSIGHTS

DEMOGRAPHICS & PSYCHOGRAPHICS

SPENDING PATTERNS

Household Income \$50 Avg. Discretionary Inc Discretionary Income

PSYCHOGRAPHICS

Power Elite

The wealthiest households in the US neighborhoods, and enjoying all th

Singles & Starters

Young singles starting out and some starter families living a city lifestyle.



00+	
come	
\$150K+	

3%	+
\$77,075	+
11%	+

45%

16%

ABOVE U.S. AVERAGE

S, living in the most exclusive	
nat life has to offer.	

OUR CORE CUSTOMERS ARE IDENTIFIED AS THE MOST AFFLUENT PSYCHOGRAPHIC SEGMENTS IN PLACER.AI.



PROVEN PERFORMANCE & EXCLUSIVITY

CAHABA VILLAGE IS HOME TO TOP-PERFORMING AND EXCLUSIVE BRANDS, AVERAGING **\$1,429 PSF** IN ANNUAL CENTER SALES.

THE **ONLY** DIAMONDS DIRECT IN THE STATE. THE **ONLY** CONDADO TACOS IN THE MARKET AND **ONE OF TWO IN THE STATE.** NOTHING BUT NOODLES IS **ONE OF FOUR** IN THE STATE.

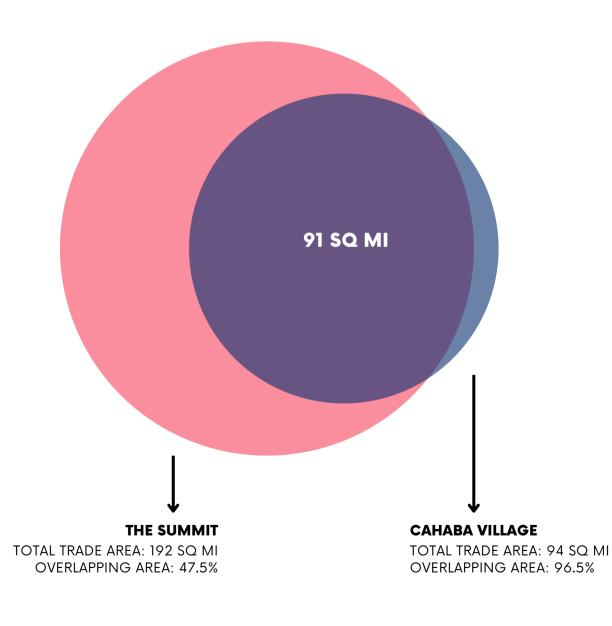
WHOLE FOODS #1 OF 2 IN STATE BASED ON VISITS

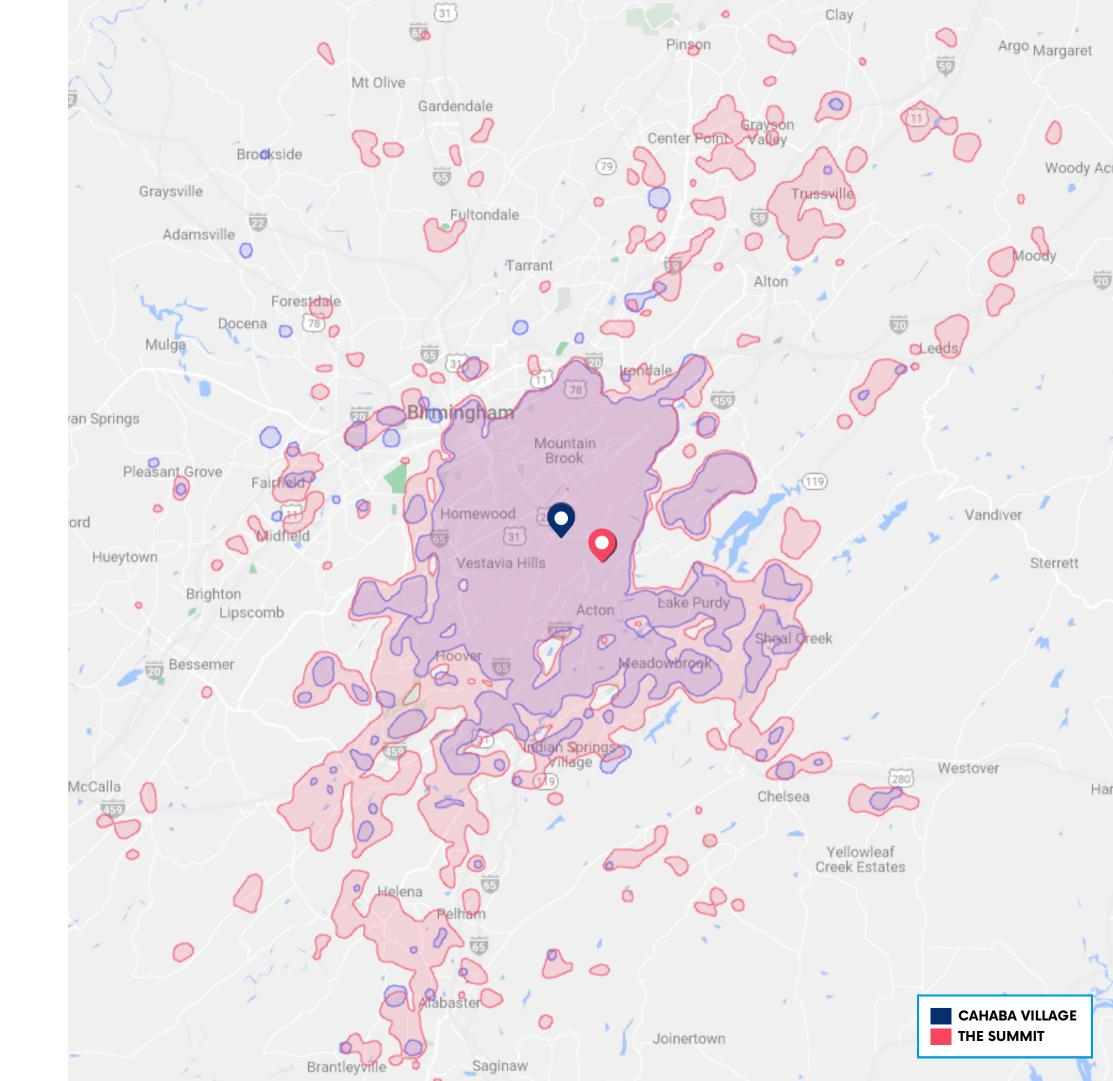
DIAMONDS DIRECT #2 OF 16 IN U.S. BASED ON SALES

TRADE AREA OVERLAP

CAHABA VILLAGE + THE SUMMIT

Nearly 50% of the summit's trade area overlaps with Cahaba Village's trade area.





NATIONAL LEASING

DEEDEE SHASHY DSHASHY@CENTENNIALREC.COM 205.795.4144

CAHABA VILLAGE



© 2023 CENTENNIAL REAL ESTATE MANAGEMENT, LLC

