
















Yellow Trotwood New Hope (35) New Leba Cedarville **DAYTON** (27) MSA POPULATION: 746,000 Wilberforce DRIVE TIME: 35 MIN **30-MILE RADIUS** Farmersville Carrollton Gratis Miamisburg Camden Centerville Germantown (27) Morning Sun Waynesville Collinsville Oxford (73) (741) Wilmington Lebanon LIBERTY CENTER (22) Clarksville South Lebanon Martinsville Maineville eon Blanchester Sharonville Lynchb (68) Blue Ash Guilford Cinc mati Crosstown **CINCINNATI** Batavia Buford MSA POPULATION: 1.7M Williamsburg Mt Orab Alexandria Rising Sun Union Independence Richmond Yankeetown

Located IN THE HEART OF TWO MAJOR MSAS



LIBERTY TOWNSHIP

BUTLER COUNTY, OH

LIBERTY TOWNSHIP IS LOCATED APPROXIMATELY **30 MINUTES FROM TWO MAJOR OHIO CITIES**, CINCINNATI AND DAYTON.

CINCINNATI AND DAYTON TAKE THE #1 AND #2 SPOT ON U.S. NEWS & WORLD REPORT'S 2022-2023 BEST PLACES TO LIVE IN OHIO LIST.

IN THE PAST 10 YEARS, BUTLER COUNTY'S UNEMPLOYMENT RATE DROPPED BY 7.4% & CURRENTLY STANDS BELOW THE NATIONAL AVERAGE AT 3.4%.

THE MEDIAN HOUSEHOLD INCOME IN LIBERTY TOWNSHIP IS \$124,372, MORE THAN DOUBLE THE OHIO AVERAGE OF \$58,116.



2.83M

RESIDENTS WITHIN BUTLER COUNTY + TWO MSAS

RESIDENTIAL PROJECTS
UNDER CONSTRUCTION
WITHIN 10 MILES OF
LIBERTY CENTER



LIBERTY TOWNSHIP'S GO-TO MIXED-USE DESTINATION

HANDCRAFTEN ICE CREAM SANDBOXWA

860,000 SF

RETAIL, DINING & ENTERTAINMENT


238-UNIT
LUXURY APARTMENT COMPLEX
APPROVED FOR 264 MULTI-FAMILY PROJECT

75,000 SF CLASS-A OFFICE

130 ROOM

AC HOTEL BY MARRIOTT

APPROVED FOR SECOND HOTEL







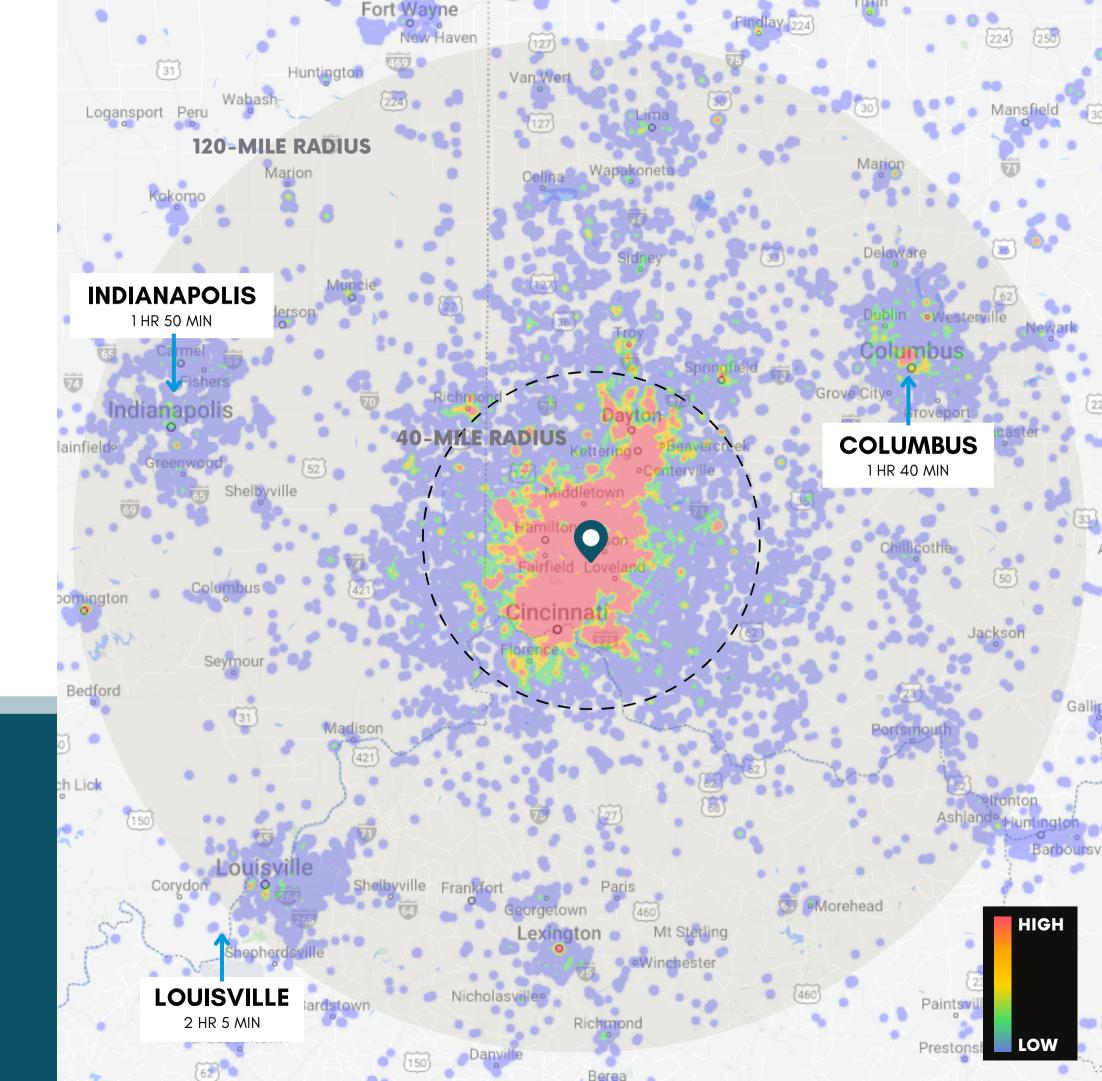
TRAFFIC DATA

Annual Number of Visits Annual Avg. Visit Frequency Avg. Dwell Time 6.1M 4.26 109 MINS

TRUE TRADE AREA DEMOGRAPHICS

Population 642,793
Daytime Population 835,704
Households 241,638
Family Households 153,544
Average HHI \$107,000
College Degree+ 63%

8,660+ HOUSEHOLDS
WITHIN 5 MILES OF LIBERTY CENTER
EARN \$200K OR HIGHER









OUR AFFLUENT CORE CUSTOMER

DATA BASED ON 5-MILE DEMOGRAPHICS

Avg. Household Income	\$141,988	+
Household Income \$500K+	0 /0/	+
Avg. Discretionary Income	\$78,435	+
Discretionary Income \$150K+	8.1%	+

PSYCHOGRAPHICS

POWER ELITE	33.3%
-------------	--------------

The wealthiest households in the US, living in the most exclusive neighborhoods, and enjoying all that life has to offer.

FLOURISHING FAMILES 22.2%

Affluent, middle-aged families and couples earning prosperous incomes and living very comfortable, active lifestyles.

BOOMING WITH CONFIDENCE

Prosperous, established couples in their peak earning years living in suburban homes.

16.7%



OUR CORE CUSTOMERS ARE IDENTIFIED AS THE MOST AFFLUENT PSYCHOGRAPHIC SEGMENTS IN PLACER.AI.


ABOVE U.S. AVERAGE

TRAFFIC COMPARISON

Liberty Center attracts high traffic levels and ranks within the **top three lifestyle centers** in the state. Additionally, Liberty Center holds the **highest dwell time** compared to the competition

LOCATION	CUSTOMERS	VISITS	FREQUENCY	DWELL TIME
Liberty Center	1.4M	6.1M	4.26	109 MINS
Kenwood Towne Centre	2.2M	8.1M	3.71	79 MINS
Rookwood Commons & Pavillion	1.6M	6.6M	4.14	71 MINS
Deerfield Towne Center	913.4K	3.9M	4.29	74 MINS





PROVEN PERFORMANCE & EXCLUSIVITY

LIBERTY CENTER IS HOME TO MANY TOP-PERFORMING AND EXCLUSIVE BRANDS.

THE ONLY IFLY IN THE STATE WITH 45.7K ANNUAL VISITS.

STARBUCKS PERFORMING IN THE **TOP 13%** OF STORES STATEWIDE.

NORTHSTAR CAFE RANKED #2 IN THE STATE BASED ON VISITS.

THE ONLY ELEVATE OFFICE IN THE MARKET WITH 25K SF OF COWORKING SPACE.

#2 OF 12 IN STATE
BASED ON VISITS

#1 OF 3 IN STATE
BASED ON VISITS



\$51M ANNUAL F&B SALES





TOWNSHIP EXCLUSIVE

OPEN CONTAINER DISTRICT "DORA"



12
MARKET-EXCLUSIVE
RESTAURANTS



27
DINING OPTIONS

EPIC F&B

LIBERTY CENTER IS HOME TO TWO RECORD BREAKING EPIC BRAND CONCEPTS.

SON OF A BUTCHER

RECORDED THE HIGHEST SALES FOR AN OPENING WEEKEND OF ALL RESTAURANTS IN THE EPIC BRANDS GROUP.

AGAVE & RYE

#1 SALES PERFORMING STORE IN THE STATE.













MORE THAN 20 EVENTS EACH YEAR WITH THOUSANDS OF ATTENDEES









STAY A WHILE

With an extensive dwell time of 109 minutes, Liberty Center not only provides its visitors with all of the best shopping and dining options, but also the ability to stay a while with our interactive green space and gathering areas providing games, seating, live music, events and more.



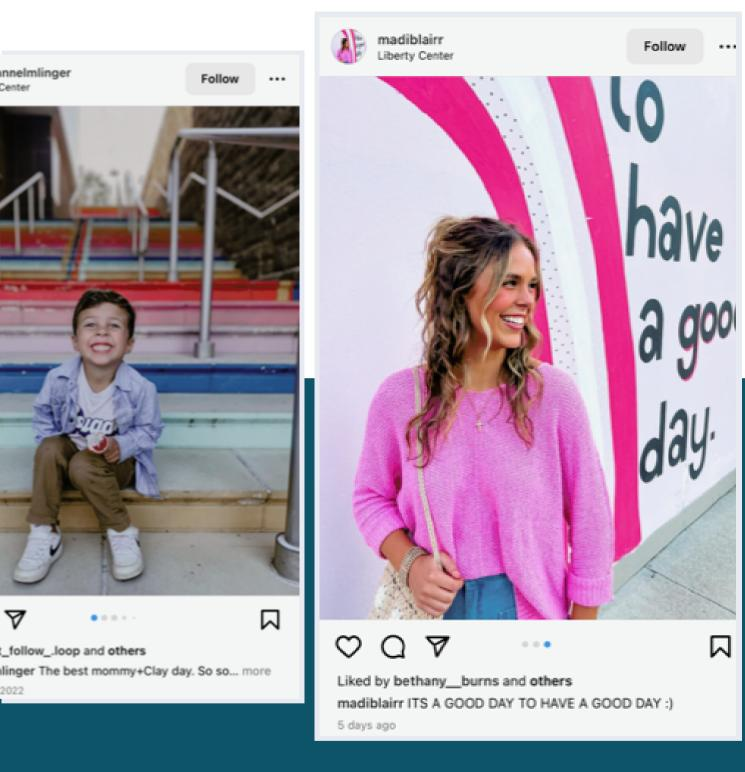




















INSTA-WORTHY
MORE THAN 35.2K POSTS ON INSTAGRAM MENTION LIBERTY CENTER













NATIONAL LEASING

KRISTA WOOD KWOOD@CENTENNIALREC.COM 859.287.2335

DEEDEE SHASHY DSHASHY@CENTENNIALREC.COM 205.795. 4144

ANCHORS & PADS

LINDSAY VETZNER
LVETZNER@CENTENNIALREC.COM
312.515.1487

LOCAL LEASING, NATIONAL POP UPS, ADVERTISING, EVENT TOURS

HEIDI KEMPF HKEMPF@CENTENNIALREC.COM 813.333.3993







